

NMI Holdings, Inc. (NMIH)

Investor Presentation

Week of March 17, 2014

Cautionary Note Regarding Forward-Looking Statements



This presentation contains forward-looking statements within the meaning of the Private Securities Litigation Reform Act of 1995. Any statements about our expectations, beliefs, plans, predictions, forecasts, objectives, assumptions or future events or performance are not historical facts and may be forwardlooking. These statements are often, but not always, made through the use of words or phrases such as "anticipate," "believes," "can," "would," "should," "could," "may," "predicts," "potential," "should," "will," "estimate," "plans," "projects," "continuing," "ongoing," "expects," "intends" and similar words or phrases. All forward-looking statements are only predictions and involve estimates, known and unknown risks, assumptions and uncertainties that could cause our actual results to differ materially from those expressed in or contemplated by such forward-looking statements. Many risks and uncertainties are inherent in our industry and markets. Others are more specific to our business and operations. These risks and uncertainties include, but are not limited to, those set forth under the heading "Risk Factors" in our most recent Registration Statement on Form S-1, and described from time to time in subsequent reports, filed with the U.S. Securities and Exchange Commission, including our Annual Report on Form 10-K for the year ended December 31, 2013, filed on March 12, 2014. Any or all of our forward-looking statements in this presentation may turn out to be inaccurate. The inclusion of this forward-looking information should not be regarded as a representation by us or any other person that the future plans, estimates or expectations contemplated by us will be achieved. We have based these forward-looking statements largely on our current expectations and projections about future events and financial trends that we believe may affect our financial condition, operating results, business strategy and financial needs. There are important factors that could cause our actual results, level of activity, performance or achievements to differ materially from the results, level of activity, performance or achievements expressed or implied by the forward-looking statements including, but not limited to, statements regarding: (1) our status as a new mortgage insurance company; (2) receipt of a certificate of authority to act as a mortgage insurer in Wyoming; (3) retention of our existing certificates of authority in states where we have obtained them and our ability to remain a mortgage insurer in good standing in those states; (4) changes in the business practices of the GSEs, including modifications to their mortgage insurer eligibility requirements or decisions to decrease or discontinue the use of mortgage insurance; (5) our ability to remain a qualified mortgage insurer under the requirements imposed by the GSEs; (6) actions of existing competitors and potential market entry by new competitors; (7) changes to laws and regulations, including changes to the GSEs' role in the secondary mortgage market or other changes that could affect the residential mortgage industry generally or mortgage insurance in particular; (8) changes in general economic, market and political conditions and policies, interest rates, inflation and investment results or other conditions that affect the housing market or the markets for home mortgages or mortgage insurance; (9) changes in the regulatory environment; (10) our ability to implement our business strategy, including our ability to attract customers, implement successfully and on a timely basis, complex infrastructure, systems, procedures, and internal controls to support our business and regulatory and reporting requirements of the insurance industry; (11) failure of risk management or investment strategy; (12) claims exceeding our reserves or amounts we had expected to experience; (13) failure to develop, maintain and improve necessary information technology systems or the failure of technology providers to perform; (14) ability to recruit, train and retain key personnel; and (15) emergence of claim and coverage issues.

All forward-looking statements are necessarily only estimates of future results, and actual results may differ materially from expectations. You are, therefore, cautioned not to place undue reliance on such statements. Any forward-looking statement is qualified in its entirety by reference to the matters discussed in this presentation. Further, any forward-looking statement speaks only as of the date on which it is made, and we undertake no obligation to update or revise any forward-looking statement to reflect events or circumstances after the date on which the statement is made or to reflect the occurrence of unanticipated events or circumstances, except as required by applicable law.



National MI (NMI Holdings, Inc.) Introduction

Private mortgage insurance company capitalized in 2012 with approximately \$500 million

- One of seven companies approved as an eligible mortgage insurer by Fannie Mae and Freddie Mac
- Licensed in 50 out of 51 jurisdictions where the company applied for a certificate of authority
 - Wyoming, the final jurisdiction, is awaiting final approval

Significant growth opportunities

- Long term growth prospects in first time homebuyer demographic and cyclical improvement in purchase origination market
- FHA pullback creating market share opportunity for private MI
- Highly favorable underwriting and credit quality environment

Differentiated business model

- Clean balance sheet with no legacy liabilities or rescission history and simple organizational structure
- Industry leader in underwriting and coverage
 - First and currently the only MI to underwrite every policy
 - First MI to offer 12 month rescission relief (when industry standard was 36 months) and currently the only MI to automatically grant 12 month rescission relief on **all** loans

Initial Public Offering

- Completed IPO in November 2013
- Ticker symbol NMIH
- Mid teens targeted return on equity



Key Accomplishments and Future Milestones

We have made significant progress since forming the Company

Issued first mortgage

insurance policies

- We are only the 2nd mortgage insurer to be GSE approved in the last 20 years
- We have several near term targets which will allow us to broadly address the mortgage insurance market

April 2012 January 2013 **June 2013** September 2013 **Near Term Targets** Generate NIW with 2 Raised \$550 MM Received GSF Lenders authorized to Connected to LPS and through a 144A approvals deliver loans insured of the largest FiServ equity offering by National MI to National Accounts Fannie Mae Receive final state license Continue lender integration **April - May 2012 April 2013 July 2013** Q4 2013 Hired senior Lenders authorized to Executed risk sharing Successfully deliver loans insured agreement with completed IPO management team and began staffing by National MI to Fannie Mae Completed key functions Freddie Mac

integration with Ellie

Mae Encompass360®



Significant Value Proposition

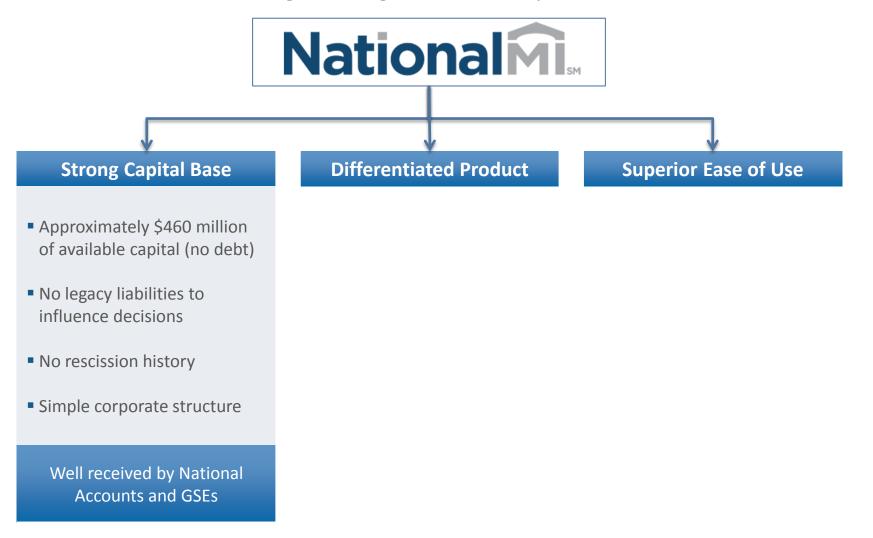
We believe our approach represents a differentiated and better way to insure mortgages





Significant Value Proposition – Capitalization

Our balance sheet is among the strongest in the industry





Significant Value Proposition – Differentiation

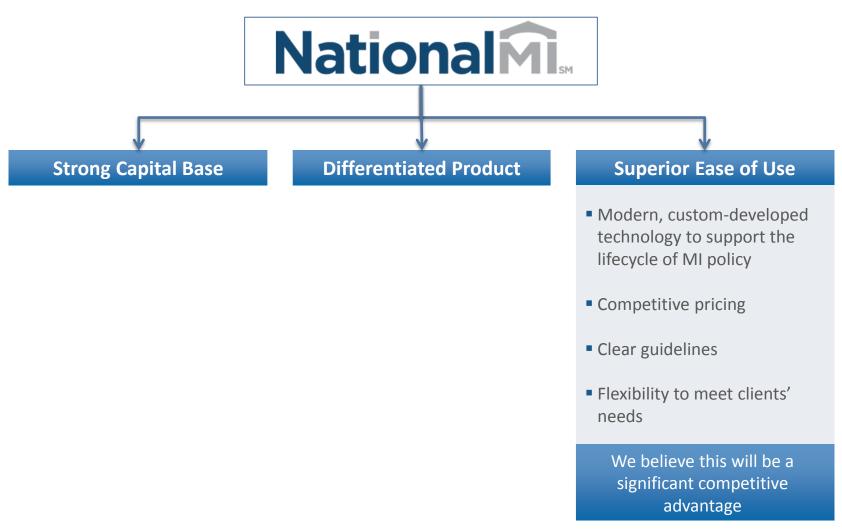
NMI's product offering is being received favorably by our customers





Significant Value Proposition – Ease of Use

Our technology and focus on customer service will be key to our growth and profitability





Focused Sales Effort

Regional Accounts

55 person sales team (targeted to be fully staffed in 1H 2014)

2,000+ lenders

Make MI decision on loans they originate prior to selling to National Accounts

MI Decision ~70% of all MI



Sold to National Accounts

National Accounts

5 person sales team (in place)

Approximately 40 of the largest lenders

Do not make MI decision on loans purchased from Regional Accounts

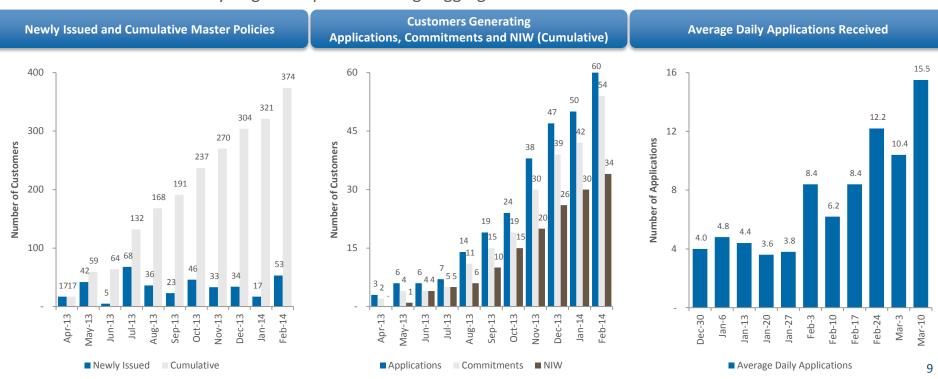
MI Decision ~30% of all MI

- Approval by National Accounts facilitates access to Regional Accounts
- The approximately 40 lenders we have identified as National Accounts purchase ~90% of loans sold by Regional Accounts
- The two largest National Accounts dominate the market
 - ~47% of the correspondent origination market
 - ~25% of the retail origination market



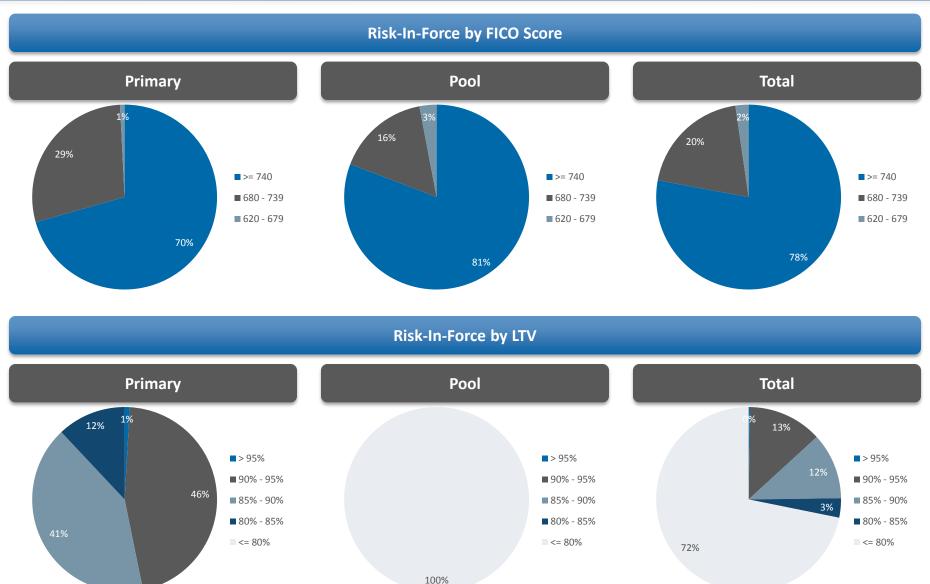
Growing Customer Base

- We have made tremendous progress in our efforts to establish relationships with both regional and national accounts
 - We have master policies signed with 374 lenders as of February 2014
- We expect to begin insuring loans in the correspondent channels of two very large national lenders this month, with the retail channel occurring at the same time or shortly thereafter
 - Significantly increases our ability to distribute MI to small and medium-sized lenders who regularly sell loans they originate up to these large aggregators





Portfolio Review as of December 31, 2013





11

Fannie Mae Pool Transaction

- National MI entered into a risk sharing transaction with Fannie Mae for a pool of high quality loans
 - Full documentation, 764 credit score, 77% weighted average LTV loans
 - All loans were current and had no history of delinquency at the time of the transaction
- Opportunistic transaction that allowed us to deploy a portion of our capital as we launch our traditional flow business strategy
- We expect to earn approximately \$20 MM in premiums and to have no losses in excess of the Fannie Mae deductible

Risk Sharing Structure				
	75.4% Fannie Mae stop loss			
	1.4% National MI risk-in-force 0.2% Fannie Mae deductible			
	23.0% Homeowner's equity			
Risk	I			

Characteristic	Initial Pool Overview
Initial unpaid loan balance	\$5.2 B
Loan count	~22,000
Loan-to-value	70% - 80% (77% weighted average)
Loan vintage	2Q12 - 4Q12
Average credit score	764 (at origination)
Documentation	Full
Loan type	Conventional, fully amortizing, 30-year fixed rate
Fannie Mae deductible	0.2% (\$10.3 MM)
Aggregate loss limit	2.0% (\$103.4 MM, including deductible)
Net risk-in-force	\$93.1 MM
Monthly premium rate	0.0092% (\$5.7 MM annual premium*)
Expected Persistency	Approximately 80%

*Based on initial mortgage balance



Financial Results (NMI Holdings, Inc. – Consolidated)

	Quarter Ended		Year Ended	
(Dollars in Thousands, except per share amounts)	December 31, 2013			
Net premiums written	\$	3,058	\$	3,541
Revenues				
Net premiums earned		1,612		2,095
Net investment income		1,472		4,808
Net realized investment gains		14		186
Loss from change in fair value of warrant liability		(918)		(1,529)
Total Revenues		2,180		5,560
Expenses				
Insurance claims and claims expenses, net		-		-
Amortization of deferred policy acquisition costs		1		1
Other underwriting and operating expenses		15,263		60,743
Total Expenses		15,264		60,744
Net Loss	\$	(13,084)	\$	(55,184)
Loss Per Share	\$	(0.23)	\$	(0.99)



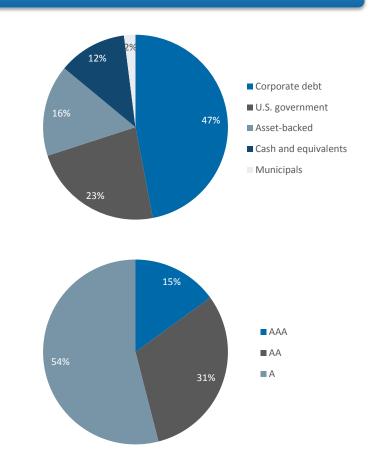
Solid Balance Sheet (NMI Holdings, Inc. – Consolidated)

Balance Sheet as of December 31, 2013

(Dollars in Thousands, except per share amounts)

Assets		
Investment securities		409,088
Cash and cash equivalents		55,929
Deferred policy acquisition costs, net		90
Goodwill and other intangible assets		3,634
Software and equipment, net		8,876
Other assets		3,602
Total Assets		481,219
Liabilities		
Unearned premiums	\$	1,446
Accounts payable and accrued expenses		10,052
Warrant liability		6,371
Otherliabilities		133
Total Liabilities		18,002
Stockholders' Equity		463,217
Total Liabilities and Stockholders' Equity	\$	481,219
Book Value Per Share		7.98

Investment Portfolio as of December 31, 2013





Conclusion

Private mortgage insurance company capitalized in 2012 with approximately \$500 million

- One of seven companies approved as an eligible mortgage insurer by Fannie Mae and Freddie Mac
- Licensed in 50 out of 51 jurisdictions where the company applied for a certificate of authority
 - Wyoming, the final jurisdiction, is awaiting final approval

Significant growth opportunities

- Long term growth prospects in first time homebuyer demographic and cyclical improvement in purchase origination market
- FHA pullback creating market share opportunity for private MI
- Highly favorable underwriting and credit quality environment

Differentiated business model

- Clean balance sheet with no legacy liabilities or rescission history and simple organizational structure
- Industry leader in underwriting and coverage
 - First and currently the only MI to underwrite every policy
 - First MI to offer 12 month rescission relief (when industry standard was 36 months) and currently the only MI to automatically grant 12 month rescission relief on **all** loans

Initial Public Offering

- Completed IPO in November 2013
- Ticker symbol NMIH
- Mid teens targeted return on equity